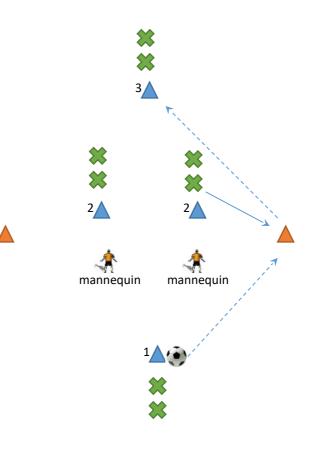
Creating Angles

Emphasize: -Creating angles and checking shoulder -Finding space behind defenders (helps play forward)

*****= Players

- 1. Line 2 checks to their red cone to create an angle.
- 2. Line 1 passes line 2 player at red cone.
- 3. Player at red cone receives ball with open body and plays in to line 3.
- 4. Line 3 dribbles straight to line

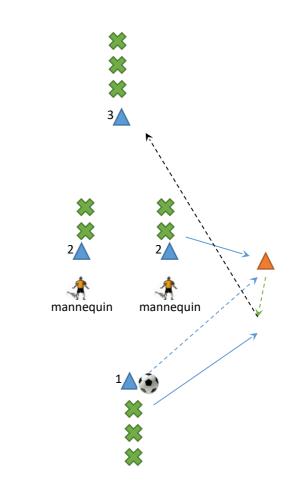




Progression 1

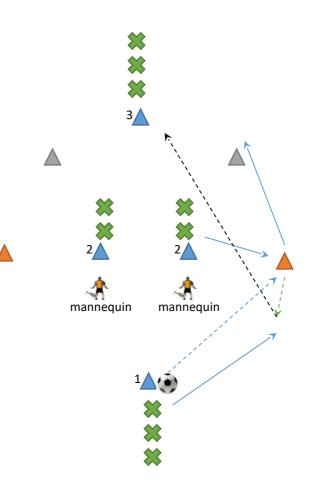
Emphasize: -Passing to the proper foot -Movement to open passing lane -Proper weight of pass

- 1. Line 2 checks to their red cone to create an angle.
- 2. Line 1 passes line 2 player at red cone.
- 3. Player 1 creates angle underneath red cone.
- 4. Player 2 sets ball for player 1 who plays in to target 3 (3 must create angle to receive and take first touch into space).
- 5. Line 3 dribbles straight to line or wardthinkingsoccer.com



Progression 2

- 1. Line 2 checks to their red cone to create an angle.
- 2. Line 1 passes line 2 player at red cone.
- 3. Player 1 creates angle underneath red cone.
- 4. Player 2 sets ball for player 1 who plays in to target 3.
- 5. Player 2 gets around green cone to create another angle and receives from player 3.
- 6. Player 2 and 3 do a wall pass.
- 7. Line 3 dribbles straight to line 1.



forwardthinkingsoccer.com